

Trove3HW3 (Enclosure & Backplane) / THW3 (Backplane)

Access & Power Integration Solution for Honeywell



Altronix TroveTM enclosures and backplanes let you easily integrate Altronix power with Honeywell access controllers and accessories. Trove simplifies board layout and wire management, reduces installation time and labor costs.





Boards are not included

Trove3HW3 (Trove3 Enclosure + THW3 Backplane) THW3 (Backplane) Features

- Accommodates the following Honeywell power controllers with or without Altronix power/accessories:
 - PR032E1PS, PR042IC, PR042R2, PR042IN, PR042OUT, PW6K2E2PS, PW7K1IC, PW7K1R2, PW7K1IN, PW7K10UT, PW5K1MX8
 - Altronix Power Supplies and Sub-Assemblies
- Includes Altronix Trove3 enclosure and one (1) removable THW3 backplane

Features

- Simplifies board layout and wire management
- Convenient knockout configuration:
 - One (1) single knockout 2.415" (2" Conduit)
 - Two (2) double knockouts
 - 1.948" (1.5" Conduit) / 1.701" (1.25" Conduit)
 - Thirteen (13) double knockouts
 - 1.362" (1" Conduit) / 1.115" (3/4" Conduit)
- Accommodates up to four (4) 12VDC/12AH batteries
- 16 AWG powder coated steel
- Includes cam lock, tamper switch and mounting hardware

Agency Listings

UL: UL294 - Access Control System.

cUL: CAN/ULC - s319-05 - Electronic Access Control Systems

CE European Conformity

Physical and Environmental

Trove3HW3 - Dimensions (H x W x D):

Enclosure: 36.12" x 30.12" x 7.06" (918mm x 768mm x 179mm) Shipping: 40.75" x 35.25" x 12.0" (1,035mm x 896mm x 305mm)

Trove3HW3 - Weights (approx.):

Product: 80.0 lb. (36.29 kg) Shipping: 92.0 lb. (41.73 kg)

THW3 - Dimensions (H x W x D):

Backplane: 34.0" x 28.0" x 0.3125" (864mm x 711mm x 8mm) Shipping: 36.0" x 30.0" x 1.25" (915mm x 762mm x 32mm)

THW3 - Weights (approx.):

Product: 20.0 lb. (9.1 kg) Shipping: 25.0 lb. (11.74 kg)

Also Available (order separately)

THWD2 Door Backplane Features

- Accommodates the following Honeywell power controllers with or without Altronix power/accessories:
 - PR042IC, PR042R2, PR042IN, PR042OUT, PR022MX, PW7K1IC, PW7K1R2, PW7K1IN, PW7K10UT

Agency Listings

UL: UL294 - Access Control System

cUL: CAN/ULC - s319-05 - Electronic Access Control Systems

CE European Conformity

Features

- Simplifies board layout and wire management
- 16 AWG galvanized steel

Physical and Environmental Dimensions (H x W x D):

Backplane: 23.75" x 18.125" x 0.3125" (603.3mm x 460mm x 8mm) Shipping: 26.5" x 20.5" x 1.25" (673mm x 521mm x 32mm)

Weights (approx.):

Product: 8.0 lb. (3.63 kg) Shipping: 10.0 lb. (4.53 kg)

All registered trademarks are property of their respective owners.



Trove3HW3 (Enclosure & Backplane) / **THW3** (Backplane) -

Access & Power Integration Solution for Honeywell



Accessories (order separately)



WM5, WM25, WM100 - Magnetic Cable Tie Mounts

Altronix WM5, WM25, and WM100 are packs of 5, 25 or 100 magnetic cable tie mounts respectively. They accommodate standard zip ties or velcro straps.

These are ideal for wire management in our Trove series.



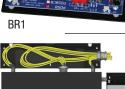
MM4, MM8, MM12, MM24 - Magnetic Mounting Solution


Altronix mounting magnets accommodate screws and nylon standoffs to allow for mounting various boards/ accessories in any metal enclosure or backplane.



BR1 - Sub-Assembly Mounting Bracket

Altronix BR1 mounting bracket is compatible with Altronix Maximal and Trove enclosures. It allows to mount one (1) PD4UL(CB), PD8UL(CB), ACM4(CB), MOM5, VR6, PDS8, NetWay5B or LINQ8PD(CB) sub-assembly on the enclosure's inside wall, saving valuable space.





TROVE3BWC / TROVE3SWC - Battery/Wire Trough Enclosure

Altronix Trove3BWC and Trove3SWC are dual-purpose enclosures that can be used as wiring troughs or battery cabinets when mounted above or below (Trove3BWC) or on either side (Trove3SWC) of the Trove integrated power and access solution. The knockouts on the Trove3BWC and Trove3SWC have been strategically placed to line up with the Trove3 allowing for easy conduit connections between cabinets. Trove3BWC and Trove3SWC include cam locks and 2 tamper switches each to ensure access to wiring and batteries is secure.

Typical battery/wiring setup with Trove3 Enclosure (not included)



Trove3HW3 (Enclosure & Backplane) / THW3 (Backplane) -

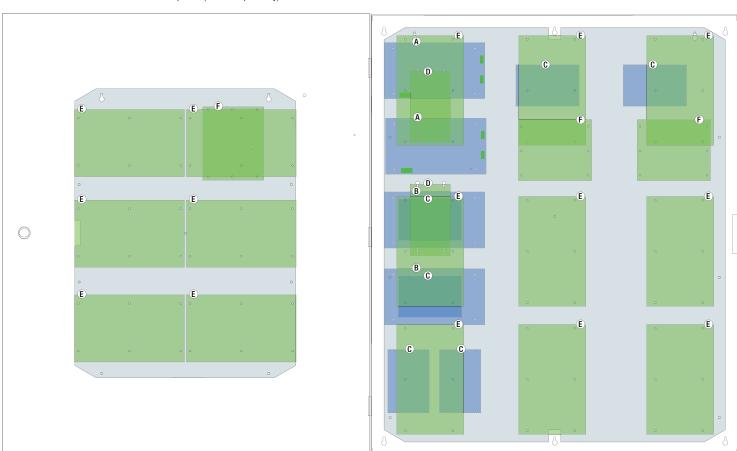
Access & Power Integration Solution for Honeywell



Access Controller Position Chart for the Following Models:

Altronix / Honeywell ProWatch / WinPak	Pem Mounting
AL400ULXB2, AL400ULXB2V, AL600ULXB, AL600XB220, AL1012ULXB, AL1012XB220, AL1024ULXB2, AL1024XB2V, eFlow4NB, eFlow6NB, eFlow6NBV, eFlow102NB, eFlow102NBV, eFlow104NBV, Tango1B	A
ACM8, ACM8CB, ACMS8, ACMS8CB, ACMS12, ACMS12CB, LINQ8ACM, LINQ8ACMCB	B
ACM4, ACM4CB, LINQ8PD, LINQ8PDCB, MOM5, PD4UL, PD4ULCB, PD8UL, PD8ULCB, PDS8, PDS16, PDS16CB, VR6	©
PRO42E1PS, PW7K2E2PS	(D)
PRO42IC, PRO42R2, PRO42IN, PRO42OUT, PW7K1IC, PW7K1R2, PW7K1IN, PW7K1OUT	E
PRO22MX8	F

THWD2 Door Backplane (Order Separately)





Trove3HW3 (Enclosure & Backplane) / **THW3** (Backplane)

Access & Power Integration Solution for Honeywell



Dimensions and Drawing -

Dimensions (H x W x D approximate)

36.12" x 30.12" x 7.06" (917.5mm x 768.1mm x 179.3mm)

